


#### **Disclaimer**



- This document is personal to the recipient and has been issued by Serica Energy plc (the "Company"). This document does not constitute or form part of any offer or invitation to sell or issue, or any solicitation of any offer to purchase or subscribe for, any shares in the Company, nor shall any part of it nor the fact of its distribution form part of or be relied on in connection with any contract or investment decision relating thereto, nor does it constitute a recommendation regarding the securities of the Company.
- This document has not been verified, does not purport to contain all information that a prospective investor may require and is subject to updating, revision and amendment. The information and opinions contained in this document are provided as at the date of this presentation and are subject to change without notice. In furnishing this document, the Company does not undertake or agree to any obligation to provide the attendees with access to any additional information or to update this document or to correct any inaccuracies in, or omissions from, this document that may become apparent.
- No reliance may be placed for any purposes whatsoever on the information or opinions contained in this document or on its completeness. No representation or warranty, express or implied, is given by or on behalf of the Company, its directors, officers or employees or any other person as to the accuracy or completeness of the information or opinions contained in this document and no liability whatsoever is accepted by the Company or any of its members, directors, officers or employees nor any other person for any loss howsoever arising, directly or indirectly, from any use of such information or opinions or otherwise arising in connection therewith.
- This document and its contents are confidential and may not be reproduced, redistributed or passed on, directly or indirectly, to any other person or published, in whole or in part, for any purpose. This presentation is for information purposes only and is directed only at, in the United Kingdom, qualified investors who are persons who (i) have professional experience in matters relating to investments falling within Article 19(1) of the Financial Services and Markets Act 2000 (Financial Promotion) Order 2005 (the "Order"); (ii) are persons falling within Article 49(2)(a) to (d) ("high net worth companies, unincorporated associations, etc.") of the Order; or (iii) are persons to whom it may otherwise be lawfully communicated (all such persons together being referred to as "Relevant Persons"). By attending the presentation to which this document relates or by accepting this document, you will be taken to have represented, warranted and undertaken that you are a Relevant Person.
- This document is not for publication, release or distribution directly or indirectly in nor should it be taken or transmitted, directly or indirectly into the United States, Australia, Canada, Japan or South Africa or any other jurisdiction where to do so would constitute a violation of the relevant laws of such jurisdiction. This presentation may not be reproduced, redistributed or disclosed in whole or in part to any other person without the prior written consent of the Company.
- Certain statements, beliefs and opinions in this document, are forward-looking, which reflect the Company's or, as appropriate, the Company's directors' current expectations and projections about future events. By their nature, forward-looking statements involve a number of risks, uncertainties and assumptions that could cause actual results or events to differ materially from those expressed or implied by the forward-looking statements. These risks, uncertainties and assumptions could adversely affect the outcome and financial effects of the plans and events described herein. Forward-looking statements contained in this document regarding past trends or activities should not be taken as a representation that such trends or activities will continue in the future. The Company does not undertake any obligation to update or revise any forward-looking statement, whether as a result of new information, future events or otherwise. You should not place undue reliance on forward-looking statements, which speak only as of the date of this document.
- By attending the presentation to which this document relates or by accepting this document in any other way you agree to be bound by the foregoing provisions.







## **2020 – Summary**



Serica is emerging strongly from a challenging year and is reporting profits for the year both before and after tax, enabling an increased dividend payment despite a severe industry downturn.



Group profit before tax of £12.5 million (2019: £108.8 million) impacted by low oil and gas prices

Cash flow from operations of £44.1 million (2019: £137.1 million)

Closing cash and cash equivalents of £89.3 million after capital expenditure and dividend payment (2019: £101.8 million) with no debt



Average net production 23,800 boe per day (2019: 30,000 boe per day) reflecting 1H caisson repairs and other field maintenance work

Capital expenditure £26.6 million (2019: £5.3 million)

Year-end oil and gas reserves of 61.0 million boe (2019: 62.3 million boe). Production of approx. 8.1 million boe for the year largely offset by a 12% upgrade in reserves



year combined with financial resilience enables an increased dividend of 3.5 pence per share to be recommended to shareholders at the Annual General Meeting to be held in June 2021

Maiden dividend of 3 pence per share paid in July 2020 (2019: nil)



Serica has experienced no interruption in production due to the COVID-19 outbreak

Manning levels reduced on the Bruce platform from over 130, initially to below 90 but now to around 110 in order to:

- Reduce the risk of an outbreak
- Allow social distancing offshore
- Provide isolation areas for suspected cases

#### Operating the Bruce platform with fewer staff has resulted in:

- Requirement to prioritise Safety Critical activities over production enhancement programmes
- Improved ways of working
- Implementation of new technology

HSE performance has improved: over a year since the last recordable injury on Bruce



# **2020 Group Income Statement**



	2020 (£000)	2019 (£000)	
Revenue	125,641	250,533	Average: sales price US\$20/boe (2019: US\$30/boe), lifted volumes 22,400 boe/d (2019: 29,300)
Operating costs	(89,723)	(105,148)	US\$14.12/boe (2019: US\$12.60/boe) – costs spread over lower lifted volumes
Depletion	(38,495)	(52,631)	Non-cash charges based upon sales volumes - £4.69/boe (2019: £4.93/boe)
Movement in liquids over/underlift	(342)	(6,969)	
Gross (Loss)/Profit	(2,919)	85,785	
Other (expense)/income	(4,276)	10,618	Realised 2020 hedging gains of £12.3 million, unrealised 2021/22 losses of £16.6 million (2019: £6.7 million)*
Pre-licence costs and impairments	(3,725)	(646)	Write off of historic Namibia spend
Administrative expenses	(5,579)	(5,963)	Corporate costs held steady
Foreign exchange losses	(344)	(1,020)	Movement in £/US\$ rate
Share-based payments	(1,862)	(1,094)	Non-cash allocation of cost of share options over vesting periods
OPERATING (LOSS)/PROFIT	(18,705)	87,680	
Change in fair value of BKR financial liability	31,296	21,771	Reductions in liabilities based upon realised net cash flows from acquired assets
Net finance costs	(43)	(681)	Unwinding of decomm discount net of interest income
PROFIT BEFORE TAXATION	12,548	108,770	
Taxation charge for the year	(4,769)	(44,750)	Non-cash provision reflects timing difference between utilisation of losses and future payments
PROFIT FOR THE YEAR	7,779	64,020	
EARNINGS PER ORDINARY SHARE (p)	3р	24p	

# **Group Balance Sheet (as at 31 December 2020)**

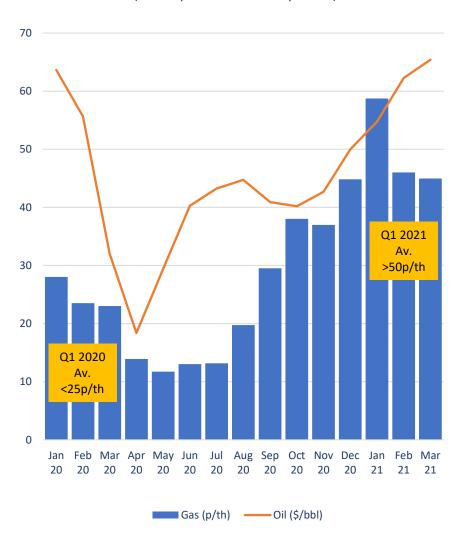


	2020 (£000)	2019 (£000)	
Exploration & evaluation assets	1,043		Namibia costs written off following decision to exit
Property, plant and equipment	311,125	325,404	Spend on Rhum R3 well (£15.8 million) and Columbus (£9.7 million) net of depletion charges
Total non-current assets	312,168	329,056	
Inventories	4,633	4,671	Spares and equipment
Trade and other receivables	41,329	35,906	Strong December 2020 sales revenues and partner recoverables due
Derivative financial asset	-	6,880	Unrealised gain at 31 December 2019
Cash and cash equivalents	89,333	101,825	Remained healthy after capital investment and first dividend payment
Total current assets	135,295	149,282	
TOTAL ASSETS	447,463	478,338	
Current liabilities	(102,513)	(71,799)	Includes remaining BKR net cash flow sharing and contingent payments*
Non-current financial liabilities	(41,705)	(110,108)	Residue of BKR consideration post YE 2021, mainly decomm-related
Provisions and deferred tax	(103,399)	(98,421)	Limited decomm exposure (£22.8 million) plus deferred tax (£80.6 million)
Total liabilities	(247,617)	(280,328)	
NET ASSETS	199,846	198,010	
Share capital	181,606	181,385	
Other reserve	19,680	17,818	
Accumulated deficit	(1,440)	(1,193)	
TOTAL EQUITY	199,846	198,010	



#### Heren NBP day-ahead gas prices (p/th)

(Brent spot shown as comparison)



- Average oil and gas prices were depressed during 2020
- Serica's production is over 80% gas
- The recovery in gas prices in Q4 2020 was spectacular with yearend gas prices significantly higher than the start of the year
- Q1 2021 gas prices averaged in excess of 50p/th
- Oil prices have also recovered from the lows encountered in 2020
- Q1 2021 oil prices averaged over US\$60/bbl

## Gas price hedging



- Actual hedging cash income for 2020 was approximately
   £12.3 million
- For 2021 & 2022 Serica has swaps in place covering up to 25% of retained gas sales after adjustment for 2021 net cash flow sharing
- This protects against severe downside gas prices while allowing most of the upside benefit
- Serica continues to increase and extend its hedging position
- The current total gas hedging position is shown in the table

	Swa	ps*	Puts**		
	Weighted Average Price (p/th)	Volume of gas covered (th/day)	Price (p/th)	Volume of gas covered (th/day)	
Q1 20	46.6	160,000	35.0	160,000	
Q2 20	40.8	160,000	35.0	160,000	
Q3 20	37.6	80,000			
Q4 20	37.0	190,000			
Q1 21	42.5	185,000			
Q2 21	31.4	150,000			
Q3 21	31.5	185,000			
Q4 21	39.9	200,000			
Q1 22	45.8	250,000			
Q2 22	36.0	250,000			
Q3 22	36.9	150,000			
Q4 22	42.6	150,000			
Q1 23	50.0	50,000			

<sup>\*</sup>A 'swap' is a synthetic product replicating forward sales with counterparties compensating each other for variations between strike price and actual market price. These effectively fix sales price, for no upfront cost, at the agreed level with Serica receiving the differential for prices lower than the swap price and the counterparty receiving the differential for prices higher than the swap price

<sup>\*\*</sup>A 'put' option covers downside at strike price with no restriction on upside. The upfront cost is related to a forward curve benchmark and reflects both the level of discount to the curve and also the time elapsed until the cover period

# **2020 – Financial performance**





- Reductions in 2020 absolute operating costs of around 10% were achieved
- FY operating costs\* of US\$14.12/boe (2019: US\$12.60/boe)
   increase due to reduced production
- 2020 production was lower than 2019 largely due to reduced production in 1H
- Sterling strengthened against the US dollar

\*operating costs (including production, processing, transportation and insurance) before non-cash depletion charges

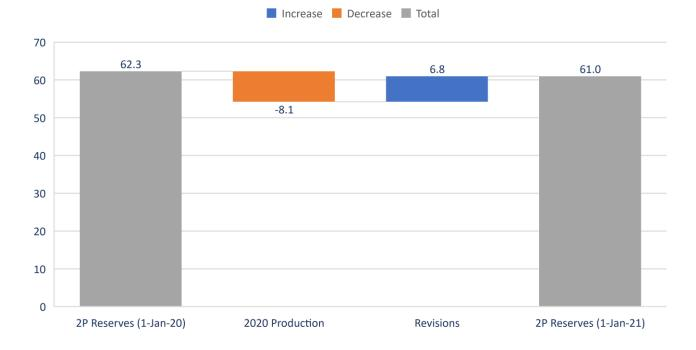


- 2020 realised product sales price of US\$20/boe (2019: US\$30/boe), before realised hedging gains of £12.3 million (2019: £3.9 million)
- 2020 average market gas price\*\* was ~ 25p/th and average market oil price was ~US\$42/bbl
- By comparison average prices in Q1 2021 have been ~50p/th and ~US\$60/bbl delivering a combined price for Serica of ~US\$40/boe (again before hedging)

\*\* before system charges




# Group Proved plus Probable Reserves ("2P") (mmboe)



- Serica commissioned a new Competent Person's Report ("CPR") effective 1 January 2021
- This identified several upgrades to 2P Reserves
   estimates particularly due to the successful efforts to
   extend the prognosed Cessation of Production ("COP")
   on Bruce which impacts Bruce, Keith and Rhum ultimate
   reserves
- Additional data from Rhum resulted in a revision to inplace gas reserves and a material increase to the recoverable reserve estimate for the field. This offset much of the Bruce reserves reduction and Serica's 2020 production
- Updated 2P reserves at 1 January 2021 are 61.0 mmboe
- The latest CPR estimates Bruce COP (2P case) to occur in 2030 (compared to 2028 in the previous CPR)

#### Maiden dividend paid in July 2020; increased dividend recommended for 2021





- Our prime objective is to increase shareholder value both through technical excellence and acquisition in order to diversify risk, grow our asset base and fully utilise the Company's operational and financial strengths
- We remain in an extremely robust financial position
- Although 2020 presented a number of unexpected challenges (Bruce caisson issue, COVID-19 and commodity price fluctuations) Serica has demonstrated the resilience to overcome these issues. The Board accordingly recommended the payment of a maiden dividend at the 2020 AGM
- The dividend of 3p per share was approved at the AGM and paid in July 2020
- Serica remains in growth mode as it develops its existing assets and looks for new investment opportunities but its continuing strong position supports the payment of an increased dividend reflecting the Board's confidence in the future prospects for the Company
- An increased dividend of 3.5p per share will be recommended to the AGM in June
   2021 and if approved, will be paid as a single final dividend in July



Dynamic Innovative Independent

**ESG** Pedigree













#### **Emissions**

- 2020 total CO<sub>2</sub> emissions over 10% lower
- 45% reduction in 2020 gas flaring
- 'Zero Waste to Landfill' initiative

### **Transparency**

- Reporting Frameworks:
   GRI, SASB, TCFD and UN
   Global Compact
- Aligned with AXIS Pledge, Armed Forces Covenant, Association for BME engineers

# **Decision Making**

- ESG updates to main board and HSE committee
- Emissions added to daily offshore briefings
- VP ESG and Business Innovation position created

# **Workforce Engagement**

- Active committees: charity, emissions reduction, D&I, education
- ESG targets added to bonus scheme of all staff
- ESG activities added to annual appraisal process

#### **2021 Bonus Linked KPIs**

Reduce flaring

- Lower Carbon Intensity
- Advance ESG initiatives
- Reduce Total Waste
- D&I targets



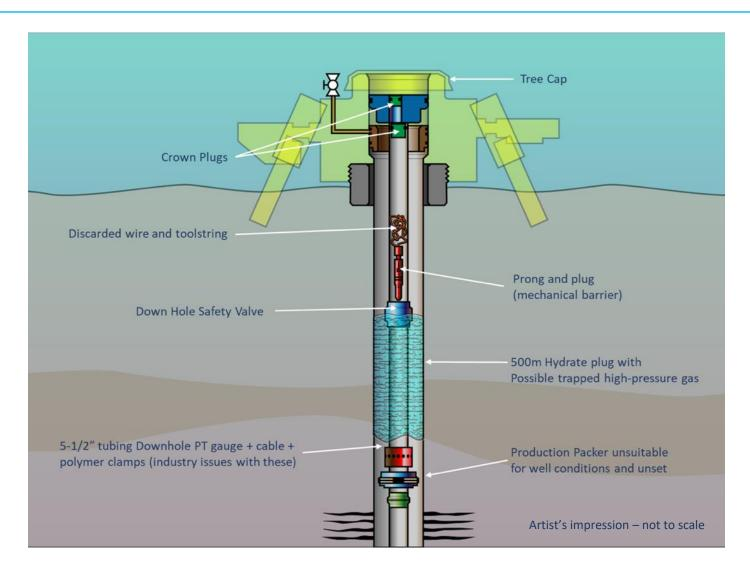
Dynamic Innovative Independent

**Moving Forward** 



## R3 Intervention – the challenges inherited with the asset





#### **Initial Status & Challenges**

- Well not produced or integrity tested since operational issues encountered in 2005
- Gas hydrates had plugged wellbore following gas influx from reservoir
- Attempts to recover a mechanical barrier by the previous operator had failed leaving wire and toolstring "fish" in well
- Known issues with equipment installed in well; downhole status and condition unknown

#### **Approach**

- Assemble highly experienced team with HPHT and workover knowledge to work closely with JV partners, supply chain, relevant regulators and authorities
- Take lowest risk approach e.g. assume highpressure gas trapped in hydrate until dissociated
- Primary and contingency plans developed for all foreseeable outcomes

#### **R3** Intervention – current status



Objective	Status
Safe operation with no reportable incidents	No incidents despite severe weather conditions and COVID-19 pandemic
Remove wire, toolstring, plug and prong	Completed successfully at first attempt
Dissociate hydrate plug	Completed successfully using coiled tubing and heated fluid (believed to be a world first)
Recover 2005 5½" completion equipment	Completed. The removal of the 2005 completion took significantly longer than anticipated due largely to the unexpectedly poor condition of the equipment being recovered from the well
Gain reservoir access and run new 7" completion	To follow
Perform re-perforating / well clean up to confirm inflow performance	To follow

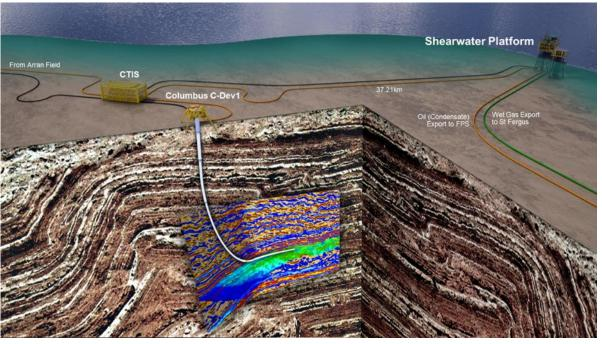
- Net 2020 CAPEX\* spend was approximately £9.5 million
- Net 2021 CAPEX\* spend is expected to be up to £11.5 million of which approx. £9.7 million is an overrun against the original well cost estimate
- Operations are now expected to continue into May 2021

\*Net CAPEX spend after adjustment for Net Cashflow Sharing

### **Columbus development project**



- The Columbus development area will be drained by a single producing well tied into the Arran to Shearwater pipeline.
   Production will be processed on the Shearwater platform
- Close collaboration between Columbus and Arran Operators, with development benefitting production from both fields
- The Columbus development well was spudded with the Maersk Resilient Heavy-Duty Jack-up rig on 17 March 2021 and is proceeding to plan
- Production expected to commence in early Q4 2021, with average gross production forecast to be around 7,000 boe/d of which over 70% is gas
- Serica has a 50% interest in Columbus
- Serica's net 2020 CAPEX spend was approximately £9.7 million
- Serica's net 2021 CAPEX spend is expected to be £15.1 million



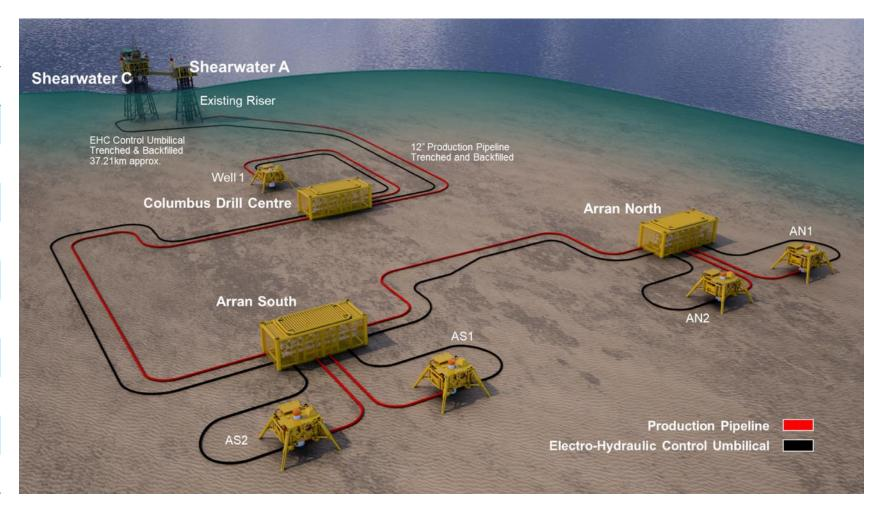






## **Key Events Timeline**

Event	Status
<b>Export Pipeline</b>	Installed
<b>Controls Umbilicals</b>	Installed
C & AN Manifolds	Installed
Arran South Wells	Drilled
Arran North Wells	Drilling
Columbus Well	Drilling
Arran South Manifold	Q2 2021
Shearwater Tie-in	Q3 2021
Arran Start-up	Q3 2021
Columbus Start-up	Q4 2021



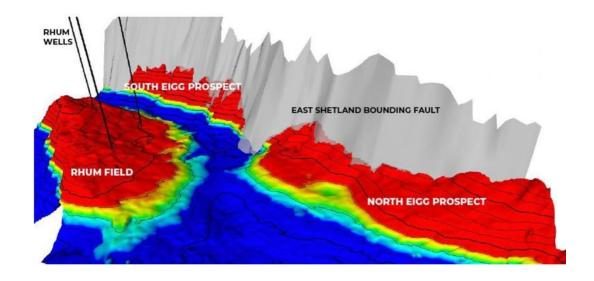
# North Eigg — exploration well to be drilled in 2022



- The North Eigg exploration prospect is estimated to contain 367 bcf (P50) and potentially over 1Tcf (P10) of recoverable gas (unrisked)
- North Eigg is interpreted to share many geological similarities with the Rhum field. It is clearly defined on 3D seismic and forms a structural trap sealed against the East Shetland bounding fault
- Serica has commenced planning to allow the drilling of the exploration well in 2022
- Well design will focus on the latest HPHT drilling methods
- In the event of a commercial discovery, Serica would seek a fast-track route to develop the field, whilst fully considering options that would reduce emissions. This could potentially be via a subsea tie-back to the nearby Serica operated and 98% owned Bruce facilities. This would bring the benefits of reducing the overall carbon intensity of the Bruce facilities and extending the life of the infrastructure
- A success at North Eigg would be likely to significantly de-risk the South Eigg exploration prospect

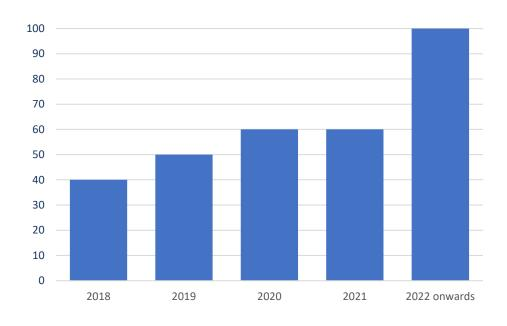
# **Unrisked Prospective Resources (Recoverable) Serica Internal Estimates**

	Dry Gas (bcf)			Condensate (mmbbls)		
	P90	P50	P10	P90	P50	P10
North Eigg	105	367	1,216	0.6	2.2	7.3
South Eigg	68	259	929	0.4	1.6	5.6





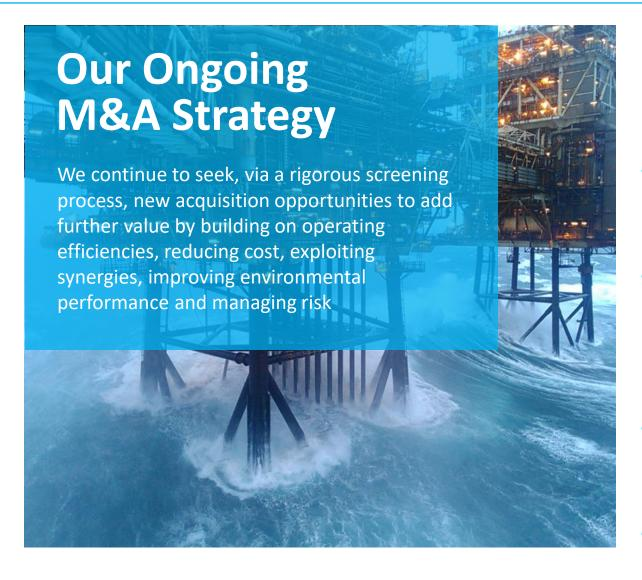
# Percentage of Net Cash Flow Retained (BKR Net Cash Flow Sharing)



- Serica's diverse portfolio has limited decommissioning liability due to the terms of the Erskine transaction and the various BKR transactions
- Serica's share of BKR net cash flow increases to 100% on 1 Jan
   2022 Under the BKR net cash flow sharing arrangements Serica received 40% of the net cash flow in 2018, rising to 50% in 2019, 60% in 2020 & 2021 and 100% thereafter
- Serica has no borrowings and substantial cash reserves. This provided the flexibility to pursue growth opportunities, invest in value-accretive projects and introduce a dividend policy in 2020
- Serica is still benefitting from historic tax losses. These losses stood at approximately £46 million at 31 Dec 2020 and provide cover well into 2021



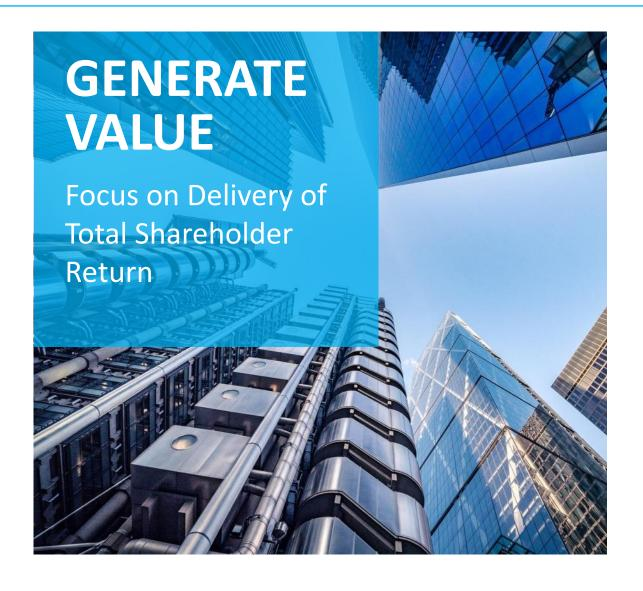




# **Characteristics of Future Targets**

- REGIONAL FOCUS: Our operating expertise is in the Central & Northern North Sea and, coupled with potential tax synergies, this means that the search for new opportunities is focused primarily on the UKCS
- VALUE NOT VOLUME: Serica will not overpay in order to quickly grow our portfolio. We are focused on identifying value rather than volume and will continue to look for the right opportunities where Serica can utilise its skills to add value to assets that no longer fit the objectives of the current owners
- ESG COMMITMENT: Serica is intent on building a portfolio of assets which will make a positive contribution to the Net Zero transition. Reducing Carbon Intensity will continue to be a key objective
- **RESILIENT PORTFOLIO:** We are primarily concentrating on production and near-term production opportunities but we aim to expand the portfolio at all stages exploration, appraisal and production





# Maximise production and reduce costs with full emphasis on Health, Safety and the Environment


- Talented, motivated team in place and delivering results
- Focus on maximising economic recovery of oil & gas by reducing costs and remaining profitable at lower commodity prices
- Harness technology and creativity to extend life of fields and reduce carbon intensity
- Leverage Serica's position in the Bruce catchment area to increase utilisation of the Bruce facilities through infield investment, attracting third party business and exploration

#### Identify new growth opportunities by utilising our core attributes

- Positive market credentials of Serica
- Very strong balance sheet
- Enhanced operating capability
- Diversified asset base
- Good standing with regulatory authorities
- Significant scope for organic growth and further acquisitions



- Pre and post-tax profit reported for 2020
- Increased dividend of 3.5p per share to be recommended at 2021 AGM
- Significant reduction in carbon emissions and flaring during 2020
- Investment in three capital growth projects
  - R3 Intervention (ongoing)
  - Columbus development (ongoing)
  - North Eigg exploration well (2022)
- New CPR shows a significant reserves upgrade and further extension to BKR field life
- Serica's share of BKR net cash flow increases to 100% on 1 January 2022
- Well positioned to benefit from ongoing M&A activity
- Strong balance sheet, no debt, limited decommissioning liability









	Number of Shares	% of issued Share Capital
AXA Framlington Investment Management	32,141,728	11.99%
GRG UK Oil LLC	32,113,403	11.98%
Mr D Hardy & Mrs D Hardy	28,391,271	10.60%
Canaccord Genuity Wealth Management	18,964,484	7.08%
BP Exploration Operating Company	13,500,000	5.04%
Hargreaves Lansdown Asset Management	10,836,965	4.04%
BlackRock	10,533,255	3.93%
Polar Capital	10,462,369	3.90%
Janus Henderson Investors	10,246,821	3.82%
Serica Energy plc Director & Related Holdings	8,194,580	3.06%

- Information correct as at 26 February 2021 except in cases where TR-1 notifications have subsequently been received
- As at 22 March 2021 the Company had 267,997,413 ordinary shares in issue of which 37.63% is not held in public hands
- The shareholdings shown are the latest notifications made to the Company by shareholders pursuant to the Disclosure Rules and Transparency Rules of the Financial Services Authority acting in its capacity as the UK Listing Authority
- Serica Energy plc holds no shares in treasury









Mitch Flegg Chief Executive




Kate Coppinger
Non-executive Director



Trevor Garlick
Non-executive Director



Neil Pike
Non-executive Director



lan Vann Non-executive Director



Malcolm Webb Non-executive Director



#### For further information visit

Website

www.serica-energy.com

**Email** 

info@serica-energy.com

Linkedin

linkedin.com/company/serica-energy-plc